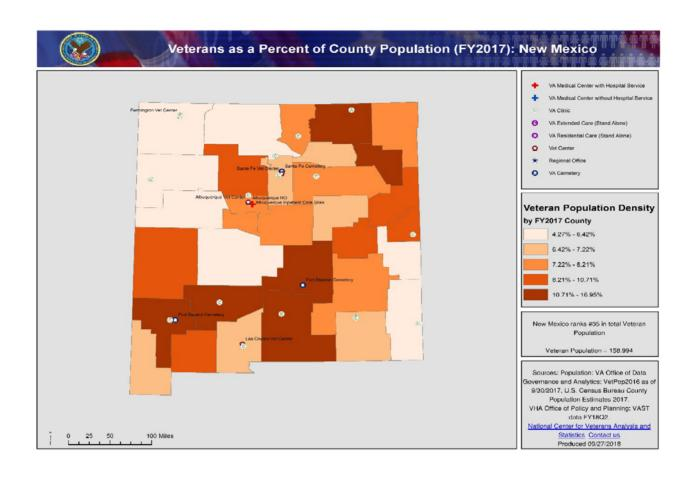


New Mexico



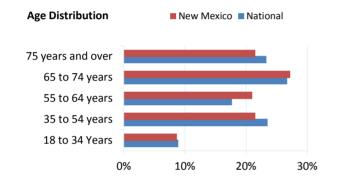
VA Facilities (as of 9/30/2017)	New Mexico	National
Number of Inpatient Care Sites	1	154
Number of Outpatient Care Sites	15	1,029
Number of Vet Centers	4	300
Number of VBA Regional Offices	1	56
Number of National and State Cemeteries	2	246

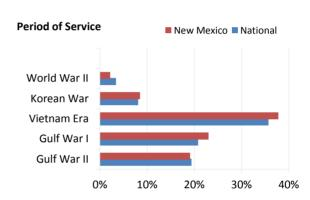
VA Expenditures FY 2017 (in thousands)	New Mexico	National
Compensation & Pension	\$ 835,879	\$ 84,138,460
Construction	\$ 6,146	\$ 1,467,395
Education & Voc Rehab/Employment	\$ 72,548	\$ 13,182,263
General Operating Expenses	\$ 15,206	\$ 9,222,998
Insurance & Indemnities	\$ 12,528	\$ 1,700,374
Medical Care	\$ 655,555	\$ 69,709,570

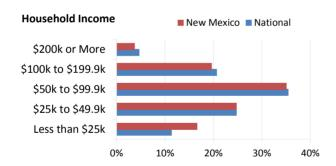


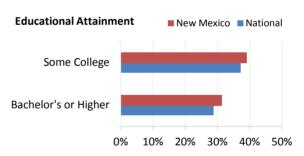
New Mexico

Veteran Population (as of 9/30/2017)	New Mexico	National
Number of Veterans	158,994	19,998,799
Percent of Adult Population that are Veterans	10.47%	6.60%
Number of Women Veterans	16,354	1,882,848
Percent of Women Veterans	10.29%	9.41%
Number of Military Retirees	21,176	2,156,647
Percent of Veterans that are Military Retirees	13.32%	10.78%
Number of Veterans Age 65 and Over	77,284	9,410,179
Percent of Veterans Age 65 and Over	48.61%	47.05%









VA Healthcare and Benefits (as of 9/30/2017)	New Mexico	National
Number of Veterans Receiving Disability Compensation	38,447	4,552,819
Number of Veterans Receiving Pension	2,240	276,570
Number of Dependency & Indemnity Comp Beneficiaries	3,737	411,390
Number of Education Beneficiaries	5,893	987,577
Number of Enrollees in VA Healthcare System	76,287	9,116,200
Number of Unique Patients Treated	52,449	6,035,183



New Mexico

Population Change	New Mexico	National
Veteran Population 2015	164K	20.8M
Veteran Population 2045	105K	12M
Annual Percentage Change	-1.47%	-1.82%

New Me	xico	9/30/2015	9/30/2020	9/30/2025	9/30/2030	9/30/2035	9/30/2040	9/30/2045
Age	Less than 40	21,677	21,410	19,746	18,980	18,816	18,893	18,944
	40-64	63,826	56,115	50,727	46,857	44,159	42,926	41,082
	65+	78,052	74,225	70,142	64,327	57,490	49,977	44,820

New Me	xico	9/30/2015	9/30/2020	9/30/2025	9/30/2030	9/30/2035	9/30/2040	9/30/2045
Condor	Male	147,655	134,879	122,764	111,445	101,068	92,003	84,929
Gender	Female	15,899	16,872	17,851	18,719	19,397	19,793	19,916

New Me	xico	9/30/2015	9/30/2020	9/30/2025	9/30/2030	9/30/2035	9/30/2040	9/30/2045
	WWII	6,703	2,123	440	57	4	0	0
Period of	Korea	13,625	7,795	3,386	1,013	198	25	2
Service	Vietnam	59,108	51,335	42,252	31,834	20,922	11,323	4,744
	Gulf War	54,916	63,653	69,014	69,977	69,202	66,922	62,520

Note: The total for Period of Service does not equal the total Veteran Population because peace time veterans were excluded

New N	1exico	9/30/2015	9/30/2020	9/30/2025	9/30/2030	9/30/2035	9/30/2040	9/30/2045
Race	White, Not Hispanic	96,532	85,619	75,545	66,699	59,127	53,025	48,509
	Minority	67,022	66,132	65,070	63,464	61,338	58,771	56,337

Note: Minorities are all races/ethnicities except non-Hispanic White Veterans

