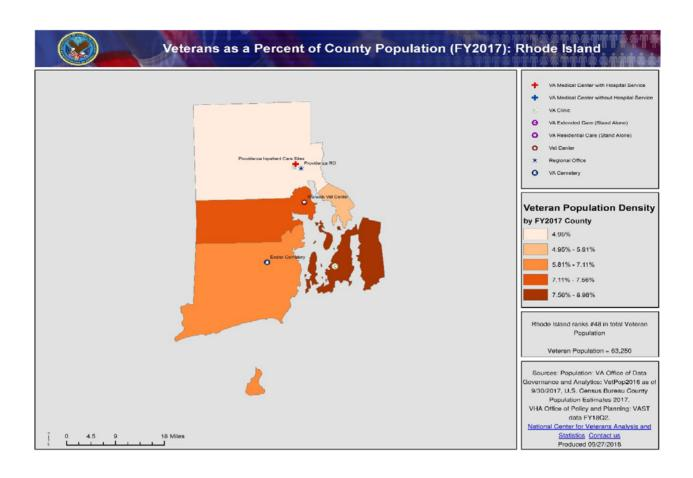


Rhode Island



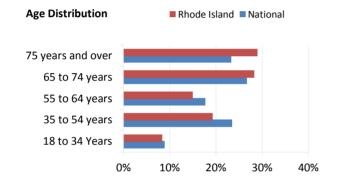
VA Facilities (as of 9/30/2017)	Rhode Island	National
Number of Inpatient Care Sites	1	154
Number of Outpatient Care Sites	2	1,029
Number of Vet Centers	1	300
Number of VBA Regional Offices	1	56
Number of National and State Cemeteries	1	246

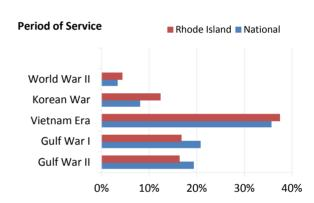
VA Expenditures FY 2017 (in thousands)	Rhode Island	National
Compensation & Pension	\$ 235,520	\$ 84,138,460
Construction	\$ 8,945	\$ 1,467,395
Education & Voc Rehab/Employment	\$ 43,102	\$ 13,182,263
General Operating Expenses	\$ 28,919	\$ 9,222,998
Insurance & Indemnities	\$ 5,563	\$ 1,700,374
Medical Care	\$ 253,267	\$ 69,709,570

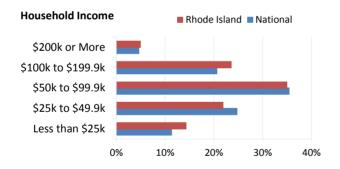


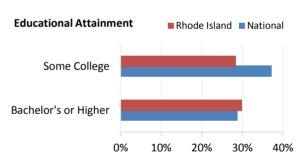
Rhode Island

Veteran Population (as of 9/30/2017)	Rhode Island	National
Number of Veterans	63,250	19,998,799
Percent of Adult Population that are Veterans	7.91%	6.60%
Number of Women Veterans	5,039	1,882,848
Percent of Women Veterans	7.97%	9.41%
Number of Military Retirees	5,335	2,156,647
Percent of Veterans that are Military Retirees	8.43%	10.78%
Number of Veterans Age 65 and Over	34,808	9,410,179
Percent of Veterans Age 65 and Over	55.03%	47.05%









VA Healthcare and Benefits (as of 9/30/2017)	Rhode Island	National
Number of Veterans Receiving Disability Compensation	12,732	4,552,819
Number of Veterans Receiving Pension	808	276,570
Number of Dependency & Indemnity Comp Beneficiaries	1,187	411,390
Number of Education Beneficiaries	2,256	987,577
Number of Enrollees in VA Healthcare System	27,840	9,116,200
Number of Unique Patients Treated	19,535	6,035,183



Rhode Island

Population Change	Rhode Island	National
Veteran Population 2015	68K	20.8M
Veteran Population 2045	27K	12M
Annual Percentage Change	-2.97%	-1.82%

Rhod	e Island	9/30/2015	9/30/2020	9/30/2025	9/30/2030	9/30/2035	9/30/2040	9/30/2045
	Less than 40	8,187	7,723	7,161	6,632	6,538	6,557	6,574
Age	40-64	23,355	19,282	15,212	12,636	11,274	10,635	10,045
	65+	36,200	29,947	25,780	21,786	17,488	13,574	10,821

Rhode Is	land	9/30/2015	9/30/2020	9/30/2025	9/30/2030	9/30/2035	9/30/2040	9/30/2045
Condor	Male	62,715	51,920	43,110	35,991	30,224	25,700	22,415
Gender	Female	5,026	5,032	5,043	5,063	5,076	5,066	5,025

Rhode Island		9/30/2015	9/30/2020	9/30/2025	9/30/2030	9/30/2035	9/30/2040	9/30/2045
Period of Service	WWII	4,027	1,216	233	28	2	0	0
	Korea	7,252	4,020	1,678	481	91	11	1
	Vietnam	22,470	18,611	14,535	10,330	6,324	3,125	1,172
	Gulf War	18,984	20,506	20,835	19,735	18,258	16,565	14,522

Note: The total for Period of Service does not equal the total Veteran Population because peace time veterans were excluded

R	hode Is	land	9/30/2015	9/30/2020	9/30/2025	9/30/2030	9/30/2035	9/30/2040	9/30/2045
	Race	White, Not Hispanic	60,755	50,249	41,600	34,512	28,714	24,096	20,591
	Minority	6,986	6,703	6,553	6,542	6,586	6,670	6,848	

Note: Minorities are all races/ethnicities except non-Hispanic White Veterans

